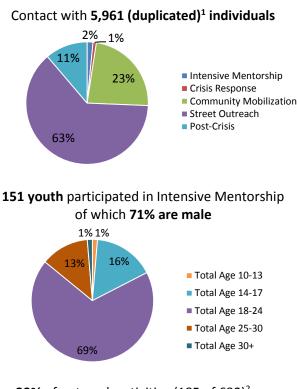


The Mayor's Office Violence Prevention Services – in partnership with the Department of Children, Youth, and their Families and the Department of Public Health, oversee the **Street Violence Intervention Program**, a street outreach and crisis response program for youth-related street violence.

SVIP Contact Demographics – March 2017			
Male	3,828	African American	3,140
Female	2,133	Latino	1,977
Total	5,961	White	117
10-13	218	Asian	218
14-17	1,487	Pacific Islander	443
18-24	1,734	Other Ethnicity	11
25-30	792	Unknown	55
Age 30+	1,730	Total	5961
Total	5,961		



29% of outreach activities (185 of 632)² occurred in **Housing Developments**

Crisis Response

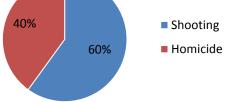
Respond to youth-related homicides, shootings, and stabbings to reduce the rate of violent incidents

SVIP responded to 5 crisis events

Events

- **3** Bayview/Hunter's Point
- 1 Mission
- 1 Visitacion Valley/Oceanview-Merced-Ingleside
- **0** Western Addition/Tenderloin/South of Market

Events Included 3 Homicides and 2 Shootings

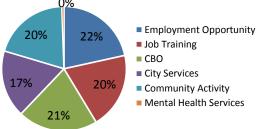


Street Outreach

Conduct intervention and Prevention through daily canvassing of identified schools and neighborhood "hot zones"

3,763 individuals contacted through daily street outreach 3,276 Linkages to Supportive Services

Served	
15%	Bayview/Hunter's Point
49%	Mission
17%	Visitacion Valley/Oceanview-Merced-Ingleside
20%	Western Addition/Tenderloin/South of Market
	15% 49% 17%



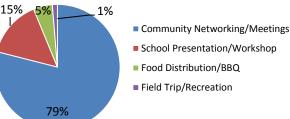
Community Mobilization

Provide public education and community mobilization efforts in neighborhood "hot zones"

1227 individuals attended 50 community activities

% Served 10%	Bayview/Hunter's Point
	Mission Visitacion Valley/Oceanview-Merced-Ingleside
12%	Western Addition/Tenderloin/South of Market
35%	SF County Jail
	10% 40% 3% 12%

Engagement Activity Attendance



¹Individuals are identified as "duplicate" as they may have received more than one SVIP service

²Alice Griffith (17; 9.2%), Harbor Road (25; 13.5%), Potrero Hill (28; 15.1%) West Point (12; 6.5%) Bernal Dwellings (9; 4.9%); Alemany (17; 9.2%), Brighton Courts (13; 7.0%), Sunnydale (25; 13.5%) Hayes Valley (20; 10.8%), Robert B. Pitts (18; 9.7%), Westside Courts (1; 0.5%)