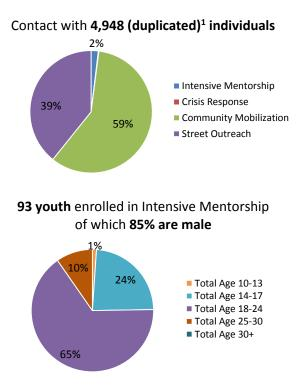


The Mayor's Office Violence Prevention Services – in partnership with the Department of Children, Youth, and their Families and the Department of Public Health, oversee the Street Violence Intervention Program, a street outreach and crisis response program for youth-related street violence.

SVIP Contact Demographics July 2015				
Male	3,226	African American	1,495	
Female	1,772	Latino	151	
Total	4,948	White	21	
10-13	627	Asian	27	
14-17	987	Pacific Islander	360	
18-24	1,553	Other Ethnicity	9	
25-30	796	Unknown	2,885	
Age 30+	985	Total	4,948	
Total	4,948			



27% of outreach activities (103 of 381)<sup>2</sup> occurred in Housing Developments

**Events Included 2 Homicides** and 2 Non-fatal Shootings

Shooting

Homicide

Physical Altercation

17%

## **Crisis Response**

Respond to youth-related homicides, shootings, and stabbings to reduce the rate of violent incidents

## SVIP responded to 6 crisis events

Events

- 2 Bayview/Hunter's Point
- 2 Mission
- Visitacion Valley/Oceanview-Merced-Ingleside 1
- Western Addition/Tenderloin/South of Market 1

## **Street Outreach**

Conduct intervention and Prevention through daily canvassing of identified schools and neighborhood "hot zones"

		с , с	0	
1,941 ind	ividuals con	ntacted through daily canvassing	335 Referrals to S	upportive Services
Activities	% Served		2%	
26	14%	Bayview/Hunter's Point	14%	Employment Opportunity
63	9%	Mission	38%	<ul> <li>Job Training</li> <li>CBO</li> <li>City Services</li> </ul>
75	33%	Visitacion Valley/Oceanview-Merced-Ingleside		

151 44% Western Addition/Tenderloin/South of Market

# **Community Mobilization**

Α

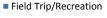
Provide public education and community mobilization efforts in neighborhood "hot zones"

## 2,906 individuals attended 60 community activities

Activities	% Served	
15	41%	Bayview/Hunter's Point
14	22%	Mission
11	25%	Visitacion Valley/Oceanview-Merced-Ingleside
14	10%	Western Addition/Tenderloin/South of Market
6	2%	Other

## **Resident Engagement Activities**

41%



- Food Distribution School Group
- Maintaining Community Network
- Other

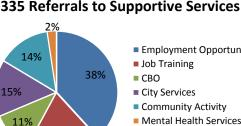
Providing employment opportunity

<sup>1</sup>Individuals are identified as "duplicate" as they may have received more than one SVIP service. Report has been updated since original distribution: this report presents data recorded for the month of July as of 11/01/2015. Total contacts for each activity may reflect refinement and/or additions to data originally reported. <sup>2</sup>Alice Griffith (4; 1.0%), Harbor Road (3; 0.8%), Potrero Hill (10; 2.6%) West Point (2; 0.5%) Bernal Dwellings (2; 0.5%); Alemany (9; 2.4%), Brighton Courts (12; 3.1%) Sunnydale (2; 5.8%) Hayes Valley (24; 6.3%), Robert B. Pitts (9; 2.4%), Westside Courts (6; 1.6%)

#### Prepared by RESOURCE DEVELOPMENT ASSOCIATES

#### Other 33% 17%

33%



\_1%

3% <sup>3%</sup>

37%

۵%

11%